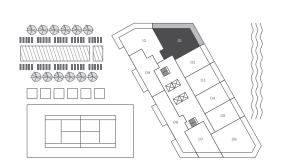




FLOOR PLANS







RESIDENCE 01 3 BEDROOMS / 2 BATHS A/C INTERIOR AREA TERRACE AREA

1,261 SQ. FT. 409 SQ. FT.

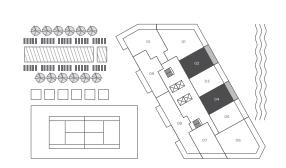
117.15 SQ. M. 37.99 SQ. M. 155.14 SQ. M.

TOTAL RESIDENCE

1,670 SQ. FT.







RESIDENCE 02 & 04 1 BEDROOM + DEN / 1^{1/2} BATHS A/C INTERIOR AREA TERRACE AREA 750 SQ. FT. 139 SQ. FT. 69.67 SQ. M. 12.91 SQ. M.

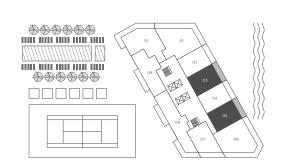
TOTAL RESIDENCE

889 SQ. FT.

82.58 SQ. M.







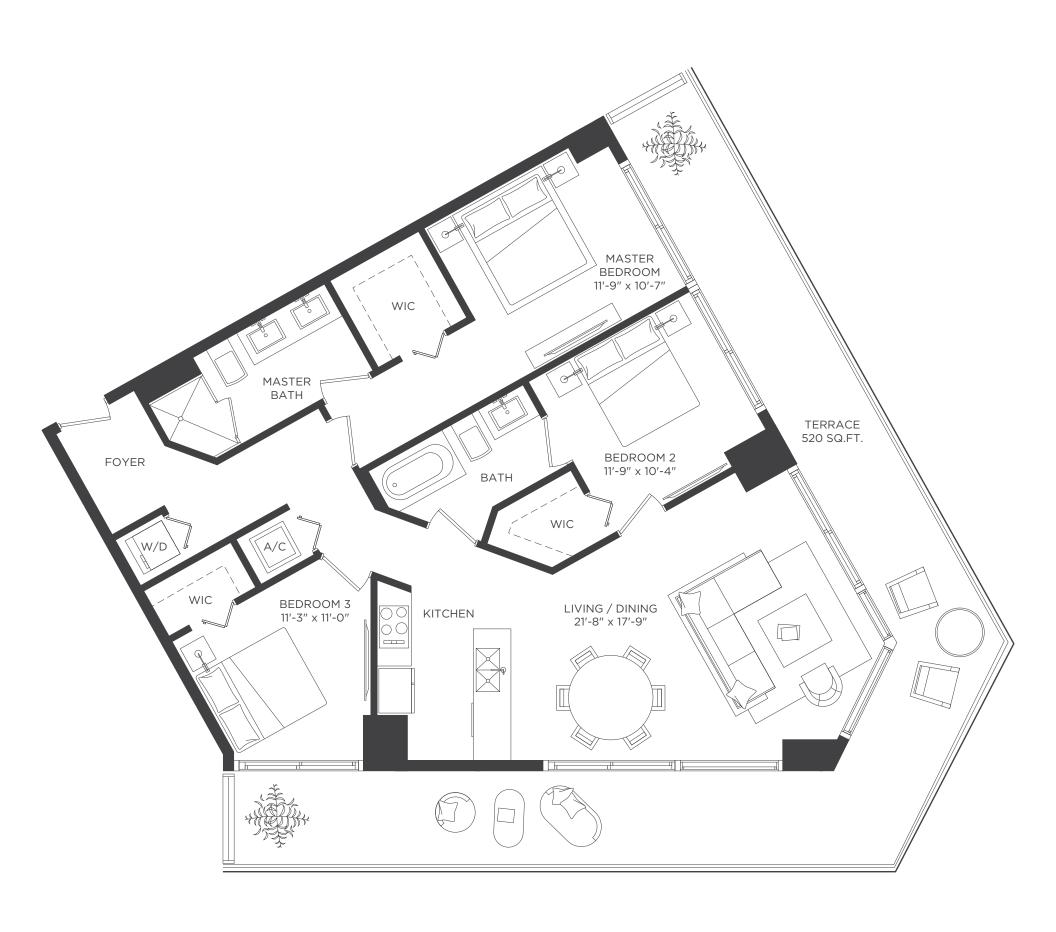
RESIDENCE 03 & 05 1 BEDROOM + DEN / 1^{1/2} BATHS A/C INTERIOR AREA TERRACE AREA 750 SQ. FT. 139 SQ. FT. 69.67 SQ. M. 12.91 SQ. M.

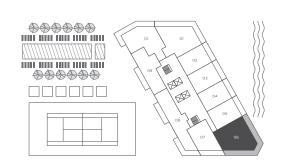
TOTAL RESIDENCE

889 SQ. FT.

82.58 SQ. M.







RESIDENCE 06
3 BEDROOMS / 2 BATHS

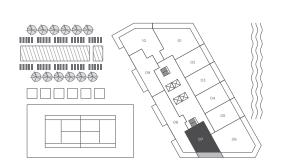
A/C INTERIOR AREA TERRACE AREA 1,287 SQ. FT. 520 SQ. FT. 119.56 SQ. M. 48.30 SQ. M. 167.86 SQ. M.

TOTAL RESIDENCE

1,807 SQ. FT.





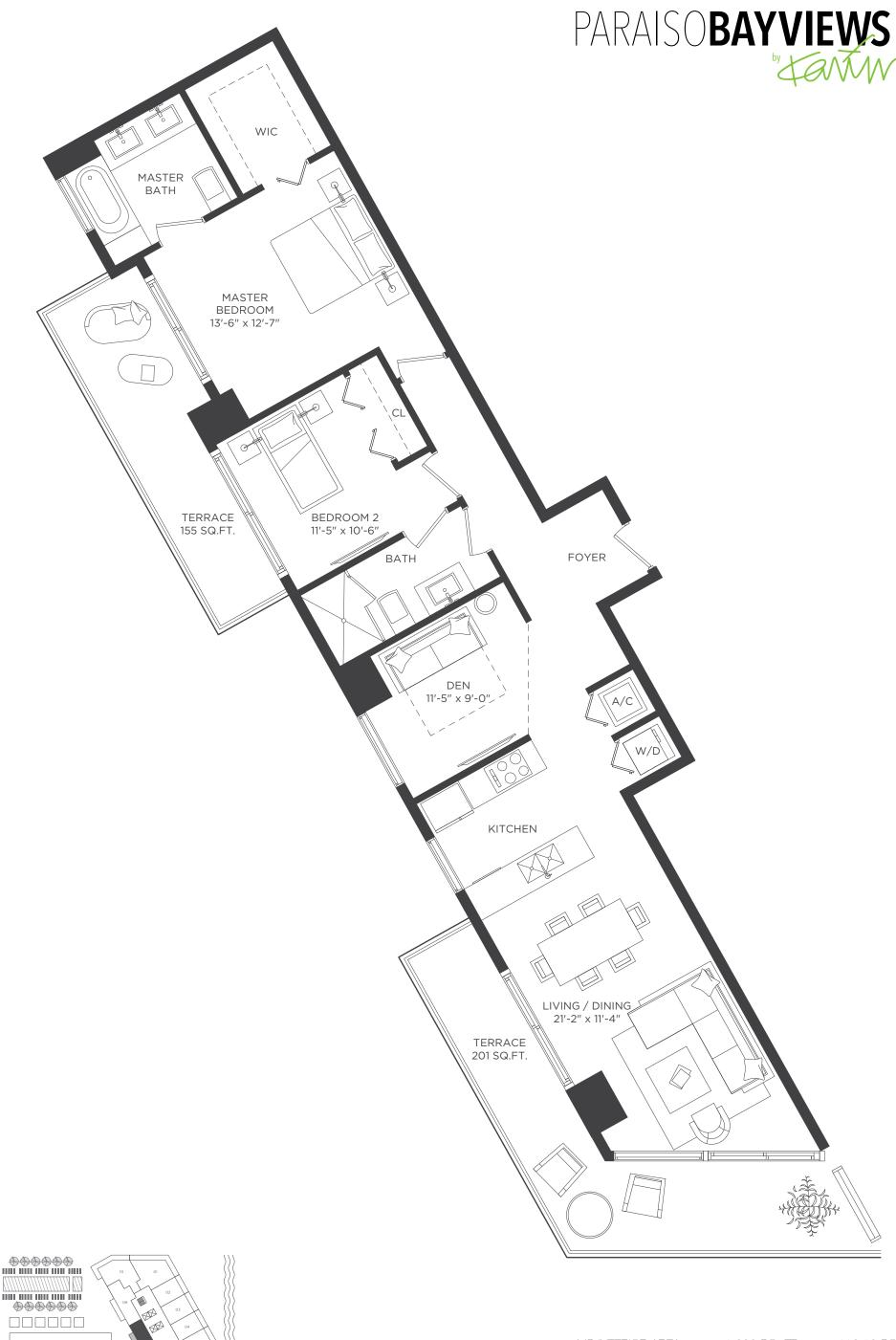


RESIDENCE 07 1 BEDROOM / 1 BATH A/C INTERIOR AREA TERRACE AREA

885 SQ. FT. 159 SQ. FT. 82.21 SQ. M. 14.77 SQ. M. 96.98 SQ. M.

TOTAL RESIDENCE

1,044 SQ. FT.



000000

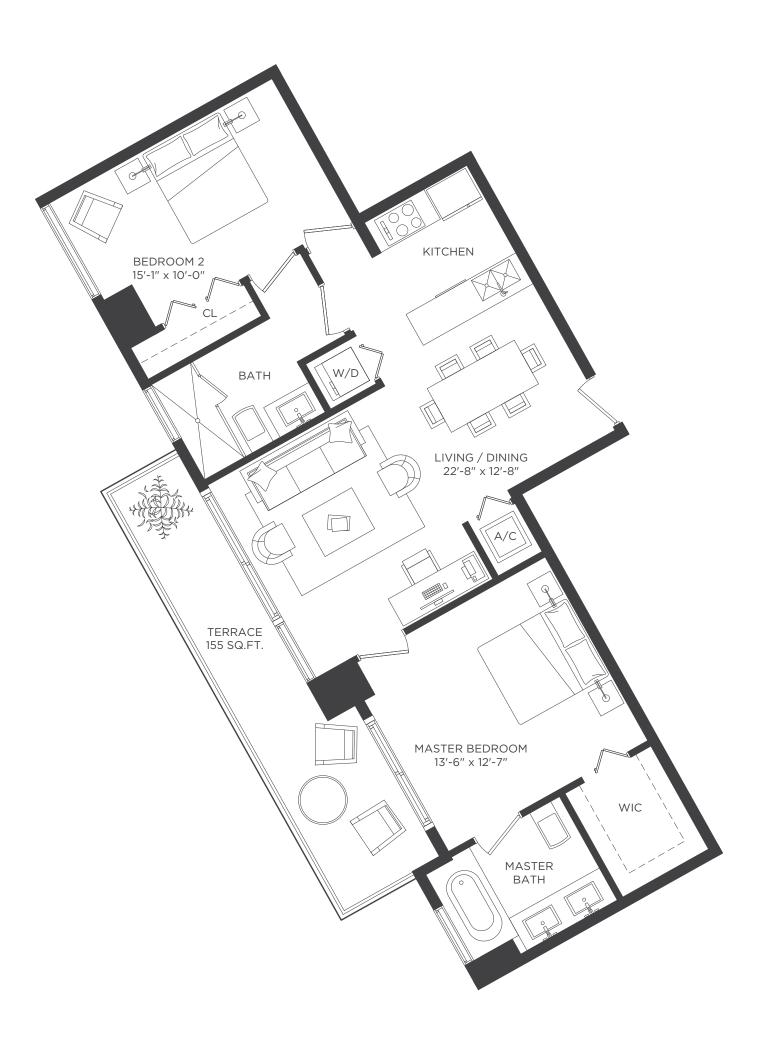
RESIDENCE 08 2 BEDROOMS + DEN / 2 BATHS A/C INTERIOR AREA TERRACE AREA 1,222 SQ. FT. 356 SQ. FT.

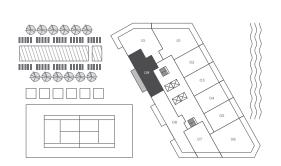
113.52 SQ. M. 33.07 SQ. M. 146.59 SQ. M.

TOTAL RESIDENCE

1,578 SQ. FT.







RESIDENCE 09 2 BEDROOMS / 2 BATHS A/C INTERIOR AREA TERRACE AREA

1,068 SQ. FT. 165 SQ. FT.

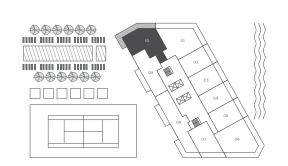
99.22 SQ. M. 15.32 SQ. M. 114.54 SQ. M.

TOTAL RESIDENCE

1,233 SQ. FT.







RESIDENCE 10 2 BEDROOMS + DEN / 2 BATHS A/C INTERIOR AREA TERRACE AREA

1,179 SQ. FT. 348 SQ. FT.

109.53 SQ. M. 32.33 SQ. M. 141.86 SQ. M.

TOTAL RESIDENCE

1,527 SQ. FT.